FWFC Fireballs G01

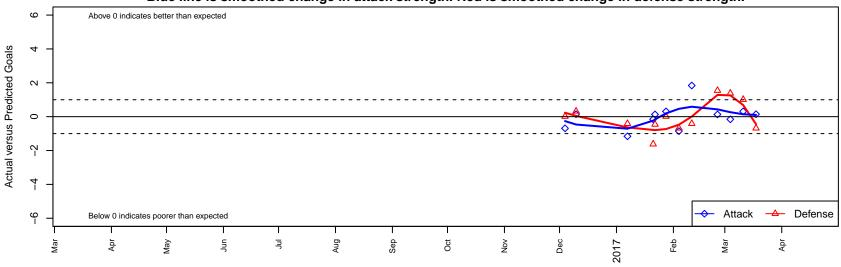
Federal Way FC
Federal Way, WA
G01 total strength=1192
attack=4.74 defense=3.2
spr league = Win NPSL Div 3 (01) U16

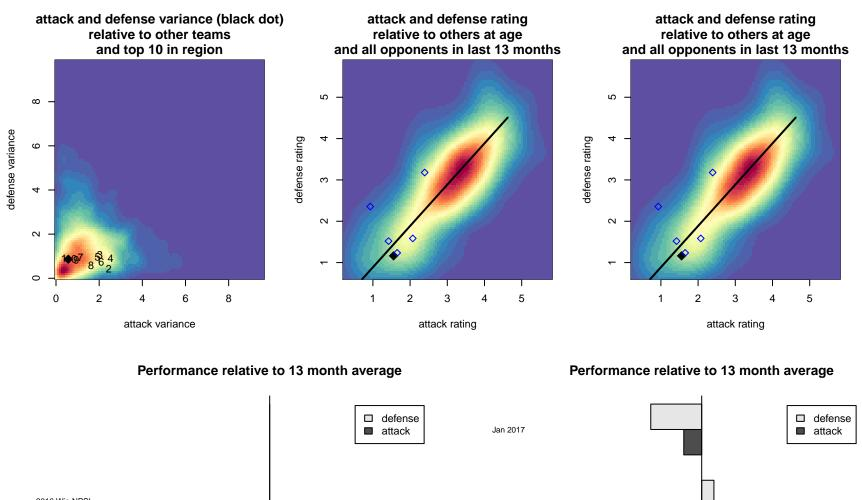
alt names used: FWFC Fireballs G01 FWFC 01 Fireballs Venues played: 2016 Win NPSL Division 3 (01) U16

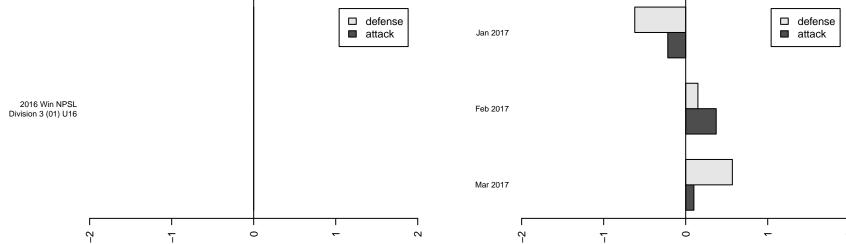
FWFC Fireballs G01

Dots are actual minus expected GF (blue circles) and GA (red triangles).

Blue line is smoothed change in attack strength. Red is smoothed change in defense strength.

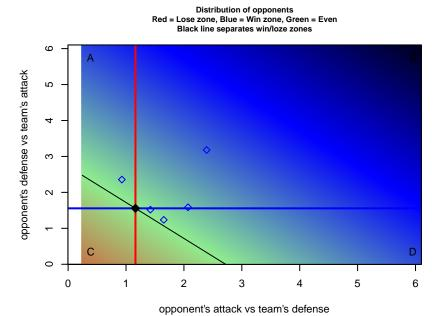






average number of goals per game relative to expected

average number of goals per game relative to expected



olot. A=Neither has attack advantage, B=Opponent has both attack and defense advantage, C=Opponent has both attack and defense disadvantage, D=Both have

date	home		away		venue	pred.home	pred.away
2017-03-18	Seattle United W Blue G01	2	FWFC Fireballs G01	1	2016 Win NPSL Division 3 (01) U16	1.32	0.85
2017-03-11	FWFC Fireballs G01	1	BIFC Black G01	0	2016 Win NPSL Division 3 (01) U16	0.69	1.01
2017-03-04	South Whidbey Reign G01	2	FWFC Fireballs G01	0	2016 Win NPSL Division 3 (01) U16	3.38	0.16
2017-02-25	FWFC Fireballs G01	1	Granite Falls Thunderbirds G01	1	2016 Win NPSL Division 3 (01) U16	0.87	2.54
2017-02-11	Bellevue United Lee G01	2	FWFC Fireballs G01	3	2016 Win NPSL Division 3 (01) U16	1.59	1.16
2017-02-04	FWFC Fireballs G01	0	Seattle United W Blue G01	2	2016 Win NPSL Division 3 (01) U16	0.85	1.32
2017-01-28	BIFC Black G01	1	FWFC Fireballs G01	1	2016 Win NPSL Division 3 (01) U16	1.01	0.69
2017-01-22	Granite Falls Thunderbirds G01	3	FWFC Fireballs G01	1	2016 Win NPSL Division 3 (01) U16	2.54	0.87
2017-01-21	FWFC Fireballs G01	0	South Whidbey Reign G01	5	2016 Win NPSL Division 3 (01) U16	0.16	3.38
2017-01-07	FWFC Fireballs G01	0	Bellevue United Lee G01	2	2016 Win NPSL Division 3 (01) U16	1.16	1.59
2016-12-10	Seattle United W Blue G01	1	FWFC Fireballs G01	1	2016 Win NPSL Division 3 (01) U16	1.32	0.85
2016–12–04	FWFC Fireballs G01	0	BIFC Black G01	1	2016 Win NPSL Division 3 (01) U16	0.69	1.01